





# Youth Leadership Conference

The Mexican American Student Services Department's involvement with the conference

### Purpose



- "LULAC has striven to promote, develop, and enhance leadership skills among youth in Pima County.
- The philosophy behind the Youth Leadership Conference for the last 25 years has been to encourage and motivate students to remain in school, set goals and reinforce education as the key to success.
- Another key factor has been to expose students to an environment that fosters positive relationships among peers, teachers and the community."

### **Conference Basics**

- Friday March 27, 2015
- Pima Community College
  - West Campus
- 8am to 2pm



SOUTHERN ARIZONA LEAGUE OF UNITED LATIN AMERICAN CITIZENS



# YOUTH LEADERSHIP CONFERENCE

**EDUCATION IS THE KEY TO SUCCESS** 

### **Activities**



- Resource Fair
  - 60 exhibitors
  - 5 Pavilions
    - Careers
    - Education
    - Health & Wellness
    - Public Safety
    - Student Resources

### **Activities**

### Workshops

- 30 presentations
  - Themes include:
    - Ethnic Identity
    - Leadership
    - Careers
    - Education
    - Health & Wellness
    - Student Issues & Resources
- 2 Sessions
  - 50 minute classes



### **Activities**



Congresswoman Martha McSally spoke to students about her journey discovering her inner power and becoming one of the first female combat pilots in the US Air Force

## **Key Note Presentation**



**Art Lounge Productions Presents:** 

## The High School Sessions

Four local high school students discover their inner power

- Trailer:
- https://www.youtube.com/watch?v=w7ifXKdaMmA&feature=youtu.be

### MASS Behind the Scenes



- Planning Committee Members:
  - JC De La Torre
    - Workshops Committee Chair
  - Lindsay Lawson
    - MASS Point of Contact

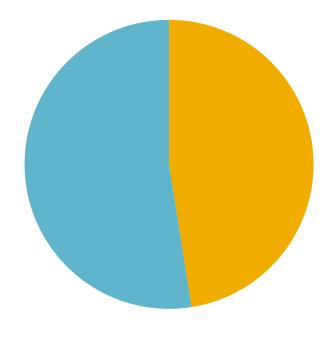
## Specialists at work

- Recruiting students:
  - Flyers
  - Speak to classes
  - Invite individuals
  - Announcements
  - Call families
- Field Trip Tasks:
  - Complete all forms
  - Online Registration
  - Confirm with students



### **TUSD** Involvement

- TUSD students made up
   48% of the total
   conference attendance
- TUSD sent 406 of the 854 students that attended the conference



- TUSD Students Registered
- Students from other districts

### **TUSD** Involvement

#### TUSD INVOLVEMENT

- Registration
  - 17 Schools
  - 563 Students
- Participation
  - 17 Schools
  - 406 Students

#### MASS INVOLVEMENT

- Registration
  - 12 Schools
  - 475 Students
- Participation
  - 12 Schools
  - 291 Students

# K-8 Schools: Registration


School	Number of Students	
<u>K-8</u>		
Booth Fickett	20	
Hollinger	15	
Maxwell	40	
Roberts Naylor	40	
Safford	20	
Total K-8 Students	135	

 K-8 School bus funding was provided by the office of Mr. Butler, Assistant Superintendent of Student Services



# Middle Schools: Registration

 Middle School bus funding was provided by Secondary Leadership



Middle Schools	
Doolen	50
Pistor	45
Utterback	30
Valencia	105
Total Middle School Students	230
	V-180, p. 13

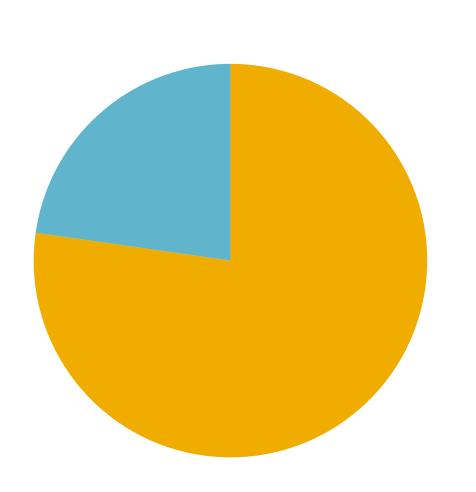
# High Schools: Registration

<u>High Schools</u>	
Catalina	60
Cholla	20
Meredith	20
Palo Verde	20
Pueblo	20
Rincon	10
Santa Rita	18
Tucson High	30
Total High School Students	198

 High School bus funding was provided by Secondary Leadership



# MASS schools made up 73% of TUSD's registration in 2015



### 2015 Registration

- MASS Schools
- Other TUSD Schools

# K-8 Schools: Participation

<u>K-8</u>	
Booth Fickett	12
Hollinger	12
Maxwell	30
Roberts Naylor	26
Safford	14
Total K-8 Students	94



## Middle Schools: Participation



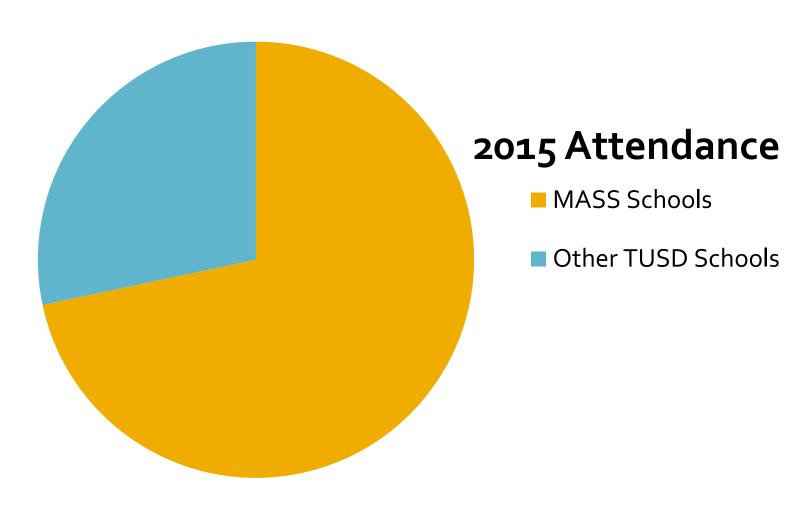
Middle Schools	
Doolen	52
Pistor	35
Utterback	24
Valencia	
	53
<b>Total Middle School Students</b>	164

# **High Schools: Participation**

<u>High Schools</u>	
Catalina	36
Cholla	2
Meredith	0
Palo Verde	19
Pueblo	18
Sabino	1
Rincon	3
Santa Rita	9
Tucson High	60
Total High School Students	148



# MASS schools made up 72% of TUSD's participation in 2015



# Comparing Registration & Attendance

	Registration	Attendance	Percentage
Total K-8 Students	135	94	70%
Total Middle School Students	230	164	71%
Total High School Students	198	148	75%
Total number of MASS Students:	, <b>7</b> -	291	61%
Total number of TUSD Students:	-6-	<b>406</b>	72%
iotal number of 1050 Students:	5~5	400	V-180, p. 2

## **Questions?**

